

SD Series

KIRK Type "C" is a threaded cylinder interlock that engages directly with the linkage of equipment to isolate power. The Type "C" is manufactured with no housing and is meant to be installed with provisions or bracketry supplied by the OEM specific to the Type "C".

OPERATION

KIRK Type "C" Camlock cylinder interlocks are mechanically operated and engages directly with the equipment to isolate power.

Type C camlock isolation interlock



1 of 6



USAGE

KIRK Type "C" Camlock should be used on equipment as specified by the OEM in which provisions have been provided. KIRK cylinder interlocks ensure that once the linkage on the equipment has been engaged into the desired position as defined by the end user's safety process and following the operations of the interlock, the power is now isolated from changing state until the procedure is reversed.

KIRK cylinder interlocks are not designed to serve as an access interlock into hazardous areas.

No hazardous substances were used in the manufacturing of the product. The product can be disposed of in standard waste receptacles.

INSTALLATION

The KIRK Type "C" Camlock interlock is recessed mounted using OEM provisions. After installation of the cylinder interlocks, the complete interlock system should be tested sequentially by person(s) familiar with the entire system, the key sequence, and its intended purpose. Any problems or discrepancies must be corrected prior to energization.

SD series (brass) interlocks are supplied with a key in each cylinder. These keys are needed during installation of the interlocks.



For all interlock systems to maintain system integrity, additional keys must be removed from the system and destroyed or retained by a responsible person. There should only be enough keys to operate the interlock system sequentially. Kirk Key Interlock Company will not be responsible for extra keys left in the interlock system.

All interlocks and interlock systems must be installed by a competent and qualified person who has read and understood these instructions. Please retain this document in your technical files.

MAINTENANCE

Kirk key interlocks should be periodically lubricated with a small amount of dry powder graphite. DO NOT use oil or grease of any type as these will collect dirt and impede the proper operation of the lock cylinder.

SD SERIES: Apply a small amount of graphite to the key and insert the key into the lock cylinder. Work the key in an out and turn the key several times in order to distribute the graphite inside the lock cylinder.

2 of 6

KIRK offers a Graphite Lubrication kit (part# GL-1) complete with instructions for use.



TECHNICAL DATA

Type "C" Camlock	SD Series								
Cylinder Interlock	Brass								
Plug/Inner Turn Shaft	Brass Nickel-Silver								
Key Material									
Key Style	7-Pin Tumbler								
Type of Mounting	Recess mounted using OEM provisions								
Temperature Ratings	-65F to +250F								
Weight*	.28 pounds								

* Weight based on product with no key or mounting hardware

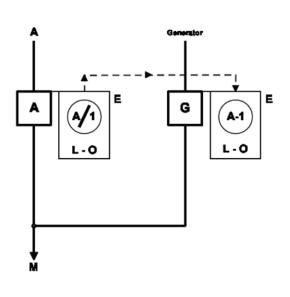
APPLICATION

The Type "C" Camlock cylinder interlocks are used as part of safety systems suitable for the control of circuit breakers.

The interlock application example, scheme 35A from the KIRK scheme book, is to prevent the closing of breaker A when breaker G is closed.

Initial system status: Breaker A is closed to supply load M. Key A-1 is held in the Type "C" Camlock interlock on breaker A. Generator breaker G is locked open and cannot be closed until breaker A is locked open.

To transfer load M to the generator, open breaker A. Turn key A-1 in the Type "C" Camlock mounted on breaker A to lock open and release key A-1. Insert key A-1 into interlock on breaker G and turn key to unlock. Key A-1 is now trapped. Breaker G can now be closed and load M has been transferred from breaker A to generator.

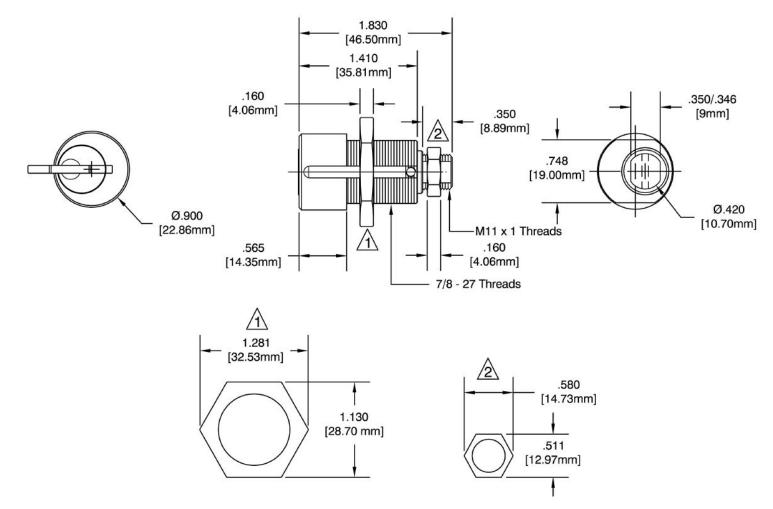




Dimensions: in inches

DRAWING

SD Series Type C Part #KCAM00010 or # KCAM00011

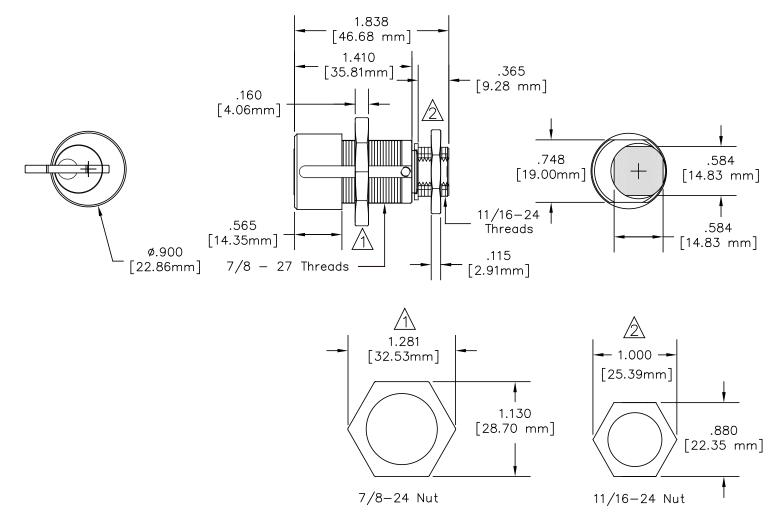




Dimensions: in inches

DRAWING

SD Series Type C Part #KCAMM1710 or #KCAMM1711





ORDER INFORMATION

		1	2	3	4	5	6	7	8	9	10
Part nu	mber	к	с	Α	м						
	, ,										
						000	= M1	1 thre	ads		
5, 6, 7	Thread	s				M17	= M1'	7 thre	ads (1	1/16")
						XXX	= Sp	ecific	ally f	or us	e witł
	Key De	tatia				10	= Key	/ is tra	pped	wher	n turne
8, 9	Key Ro	ratio	n			11	= Key	/ is tra	pped	wher	n turne
	Stamp			-	e	_	= No				
10	max. 2 alphanumeric characters					S	= Yes	i			

CONTACT INFORMATION

The Kirk Key Interlock Company LLC

9048 Meridian Circle NW North Canton, OH 44720, USA Toll Free: +1 800-438-2442 O: +1 234-209-9301 F: +1 330-497-4400 Quotes & Inquiries sales@kirkkey.com PO Submission & Orders orders@kirkkey.com

6 of 6

While every effort has been made to ensure the accuracy of the information provided, no liability can be taken for any errors or omission. Kirk Key Interlock Company, LLC reserves the right to alter specifications and introduce improvements without prior notice.